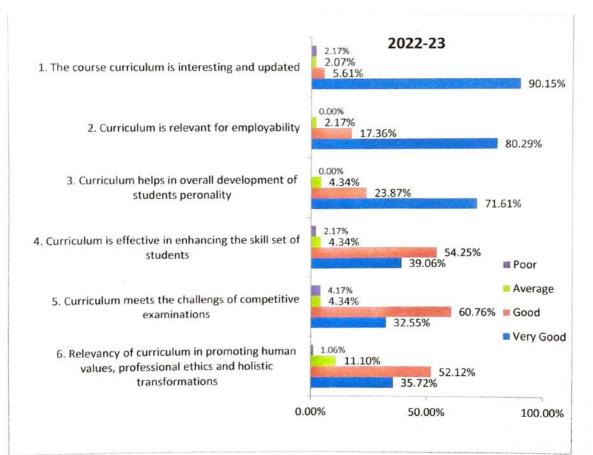
1.4.2

#### SDVS Sangh's

### S. S. Arts College and T. P. Science Institute, Sankeshwar.

## Analysis of Feedback of Alumni on curriculum for the Year 2022-23

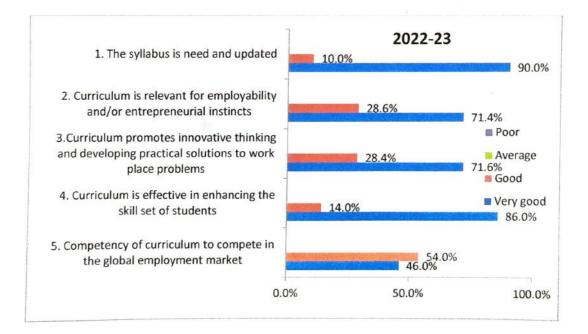
SI. NO.	Questions	Very Good	Good	Average	Poor
1.	The course curriculum is interesting and updated	90.15%	5.61%	2.07%	2.17%
2.	Curriculum is relevant for employability	80.29%	17.36%	2.17%	0.00%
3.	Curriculum helps in overall development of students personality	71.61%	23.87%	4.34%	0.00%
4.	Curriculum is effective in enhancing the skill set of students	39.06%	54.25%	4.34%	2.17%
5.	Curriculum meets the challenges' of competitive examinations	32.55%	60.76%	4.34%	4.17%
6.	Relevancy of curriculum in promoting human values, professional ethics and holistic transformations	35.72%	52.12%	11.1%	1.06%





### Analysis of Feedback of Employers on curriculum for the Year 2022-23

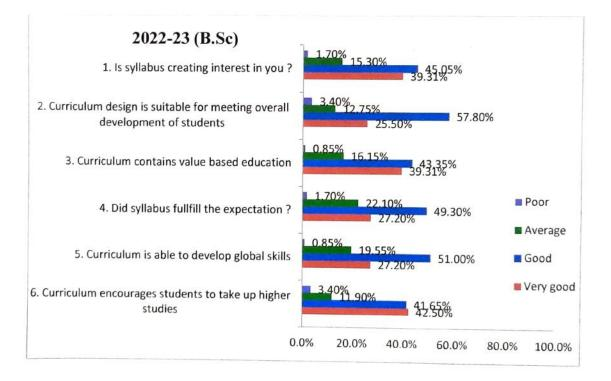
Questions	Very good	Good	Average	Poor
1. The syllabus is need and updated	90.0%	10.0%	0.0%	0.0%
2. Curriculum is relevant for employability and/or entrepreneurial instincts	71.4%	28.6%	0.0%	0.0%
3.Curriculum promotes innovative thinking and developing practical solutions to work place problems	71.6%	28.4%	0.0%	0.0%
4. Curriculum is effective in enhancing the skill set of students	86.0%	14.0%	0.0%	0.0%
5. Competency of curriculum to compete in the global employment market	46.0%	54.0%	0.0%	0.0%





# Analysis of Feedback of Students on curriculum for the Year 2022-23 (Class-B. Sc.)

SI. No.	Questions	Very good	Good	Average	Poor
1.	Is syllabus creating interest in you?	39.31	45.05%	15.3%	1.7%
2.	Curriculum design is suitable for meeting overall development of students	25.5%	57.08%	12.75%	3.4%
3.	Curriculum contains value based education	39.31%	43.35%	16.15%	0.85%
4.	Did syllabus fullfill the expectation ?	27.2%	49.3%	22.1%	1.7%
5.	Curriculum is able to develop global skills	27.2%	51.0%	19.55%	0.85%
6.	Curriculum encourages students to take up higher studies	42.5%	41.65%	11.9%	3.4%

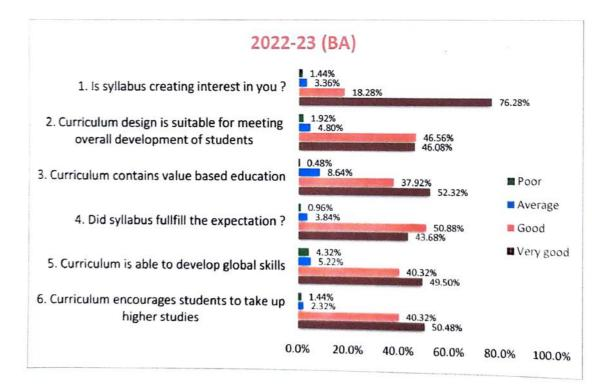




## Analysis of Feedback of Students on curriculum for the Year

### 2022-23 (Class-B. A.)

SI. No.	Questions	Very good	Good	Average	Poor
1.	Is syllabus creating interest in you ?	76.28%	18.28%	3.36%	1.44%
2.	Curriculum design is suitable for meeting overall development of students	46.08%	46.56%	4.80%	1.44%
3.	Curriculum contains value based education	52.32%	37.92%	8.64%	0.48%
4.	Did syllabus fullfill the expectation ?	43.68%	50.88%	3.84%	0.96%
5.	Curriculum is able to develop global skills	49.50%	40.32%	5.22%	4.32%
6.	Curriculum encourages students to take up higher studies	50.48%	40.32%	2.32%	1.44%





SI. NO	Questions	Very Good	Good	Average	Poor
1.	Curriculum fulfils challenges of competitive exams	71.22%	18.52%	8.31%	1.95%
2.	Curriculum enhances employability and skill development	47.09%	44.31%	5.54%	2.77%
3.	Curriculum is having good academic flexibility	47.09%	44.32%	2.77%	5.55%
4.	Curriculum encourages the students to take up higher studies	63.71%	33.24%	2.77%	0.00%
5.	Curriculum helps in overall development of students	49.66%	47.09%	2.77%	0.00%
6.	Curriculum encourages students to participate in seminars/viva/industrial visit/model competition	54.17%	33.24%	0.00%	0.00%
7.	Competency of curriculum to compete in the global employment market	58.40%	33.24%	5.51%	2.57%

## Analysis of Feedback of Teachers on curriculum for the Year 2022-23

